

## **SUMMARY OF 2017 ANNUAL REPORTS**

SUBMITTED TO THE LANDSCAPE ARCHITECTURAL ACCREDITATION BOARD BY ACCREDITED ACADEMIC PROGRAMS

Prepared by:

Kris Pritchard, LAAB Accreditation Manager Nathania Martinez, LAAB Summer Intern

#### Misson

The mission of the Landscape Architectural Accreditation Board (LAAB) is to evaluate, advocate for, and advance the quality of education in landscape architectural programs.

LAAB is the accrediting organization for landscape architectural programs. As such, LAAB develops standards to objectively evaluate landscape architectural programs and judges whether a school's landscape architectural program is in compliance with the accreditation standards.

LAAB is comprised of landscape architecture practitioners and academicians, representatives from landscape architecture collateral organizations and public representatives. The collateral organizations are the American Society of Landscape Architects (ASLA), Council of Landscape Architectural Registration Boards (CLARB) and Council of Educators in Landscape Architecture (CELA).

#### **Annual Reports**

#### Programs report to LAAB on:

- Substantial changes in their academic program
- Progress on recommendations from previous accreditation visits
- Students
- Graduates
- Budgets
- Faculty

#### **Purpose**

Annual reports from academic programs are used by LAAB to monitor significant changes and ongoing compliance with accreditation standards in each program between on-site visits. Aggregate data from the reports is used to track trends in landscape architecture education and to communicate with stakeholders, other landscape architecture professional associations and organizations, and the public.



Inside you will find sections on...

#### **ACCREDITED LANDSCAPE ARCHITECTURE PROGRAMS**

SIGNIFICANT CHANGES IN ACCREDITED LANDSCAPE ARCHITECTURE PROGRAMS

STUDENTS ENROLLED IN ACCREDITED LANDSCAPE ARCHITECTURE PROGRAMS

GRADUATING CLASS IN ACCREDITED LANDSCAPE ARCHITECTURE PROGRAMS

STUDENT RACE AND ETHNICITY

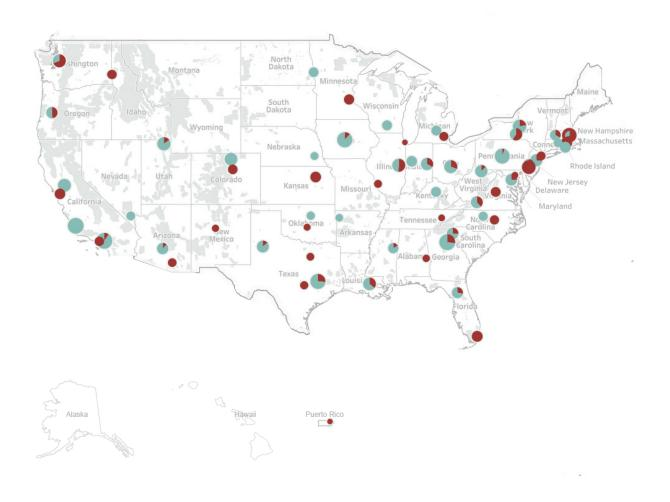
**CURRENT PROGRAM LENGTHS AND TYPES BY INSTITUTION** 

. . . . . . . . . . . . . .

This summary includes information from the 2016-2017 academic year about the number of landscape architecture academic programs; substantial changes in the programs; student body size and demographic composition; the number of 2017 graduates and their demographic composition; and 2015-2016 academic year graduates' career paths. Budget data reported reflects the unique administrative structure of each program and does not lend itself to aggregate reporting. Errors in faculty data reporting disallows accurate summarization of faculty numbers and composition. All information in the summary is presented as reported by the academic programs. 100% of the 94 accredited programs submitted a 2017 Annual Report.

Header image credit: ASLA 2013 Student Collaboration Honor Award Recipient. X-Scape. Brett Berger, Student ASLA; Aaron Choi, Student Affiliate ASLA; Christine Phu, Student Affiliate ASLA; and Diego Valencia, Student ASLA, Arizona State University. Faculty Advisor: Philip Horton / Student Team

43 Undergraduate Programs
51 Graduate Programs
94 Programs in 68 Universities



 $Map\ based\ on\ Longitude\ (generated)\ and\ Latitude\ (generated)\ .\ Color\ shows\ details\ about\ Program\ Type.\ Size\ shows\ sum\ of\ Total\ Students\ .\ Details\ are\ shown\ for\ Zip\ Code.$ 


Programs Reported	Undergraduate Programs	Graduate Programs
A change in administrator	9	8
Major changes in curriculum	3 due to:  1 change in course descriptions 1 pilot reduction to 4 year degree, 1 courses/ lecture series restructuring	2 due to: 1 shift in credit hour requirements 1 pilot curriculum
Major changes in facilities	That are positive: 5 That are negative: 0	That are positive: 5 That are negative: 0
A loss of 20% of faculty in the past year	3	2
A change in administartive structure	3 related to: 1 new college 1 new dean 1 new interim director	4 related to:  1 new college 1 new dean 1 new program director 1 shift from program to department
A change in resources impacting delivery of the degree	related to:     restructuring of department staff	2 related to:  1 resource allocation 1 removal of in-state tuition rates from scholarship recipients



TOTAL UNDERGRADUATE STUDENTS 3226

TOTAL GRADUATE STUDENTS 2100

NET CHANGE 2016-2017 % +1.31



**MALE** UG: 1765 | GR:796 **FEMALE** UG: 1461 | GR: 1304

2561

2765



• FEMALE

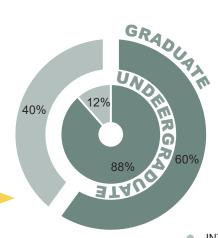
### **Domestic vs. International**

INTERNATIONAL UG: 371 | GR: 837 **DOMESTIC** 

UG: 2851 | GR: 1263

1208

4114



- INTERNATIONAL
  - DOMESTIC

<sup>\*</sup> Reported Total Enrolled Students does not reflect the total count for domestic/international due to discrepancies found in the annual report data collected from programs.

# 2017 GRADUATING CLASS IN ACCREDITED LANDSCAPE ARCHITECTURE PROGRAMS



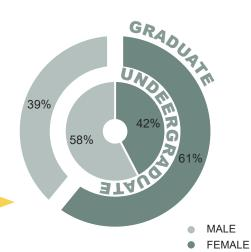


1354



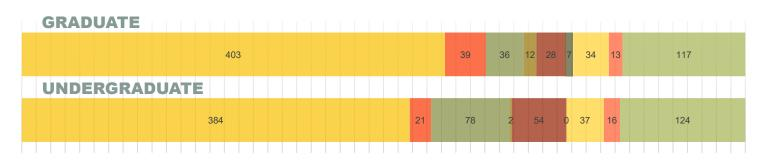
TOTAL GRADUATE GRADUATES 719





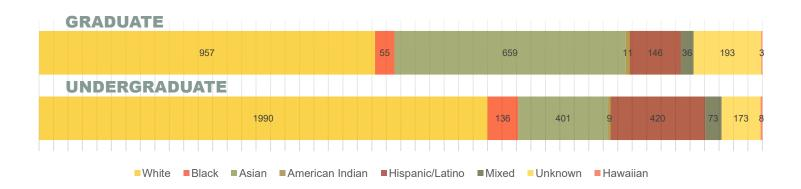
#### **Career Paths**

<sup>\*</sup> Data reflects career paths for graduates of the 2015-2016 academic year

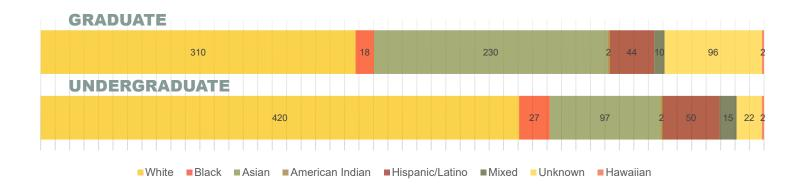


<sup>■</sup> Private Practice ■ Government Practice ■ Horticulture ■ Volunteer Service ■ Adv. Study or Research ■ Teaching ■ Not in LA ■ Other ■ Unknown

## **Currently Enrolled Students**



## **Graduating Class**



**86** Semester-based Programs

**8** Quarter-based Programs

43 Undergraduate Programs
51 Graduate Programs
94 Programs in 68 Universities

## **MLA ONLY**



**Auburn University** City College of New York Florida International University **Harvard University** Illinois Institute of Technology **Kansas State University Morgan State University North Carolina State University** Rhode Island School of Design **University of Arizona** University of California, Berkeley **University of Colorado Denver** University of Idaho **University of Michigan University of Minnesota University of New Mexico University of Oklahoma University of Pennsylvania University of Southern California** University of Tennessee at Knoxville **University of Texas at Arlington University of Texas at Austin University of Virginia Washington University in St. Louis Polytechnic University of Puerto Rico**  5 YR BLA ONLY

5

Oklahoma State University
Michigan State University
North Dakota State University
Purdue University
University of Arkansas

4 YR BLA



Cal Poly State University, San Luis Obispo
Colorado State University (BSLA)
North Carolina A&T State University (BSLA)
Philadelphia University
University of California, Davis (BSLA)
University of Connecticut (BSLA)
University of Kentucky (BSLA)
University of Nebraska-Lincoln
University of Nevada, Las Vegas
University of Rhode Island
University of Wisconsin-Madison (BSLA)
Washington State University



## 5 YR BLA

#### + MLA

Ball State University
Iowa State University
Louisiana State University
Texas Tech University
University of Florida
University of Oregon
University of Washington
Pennsylvania State University
State University of New York



State University of New York - Environmental Science and Forestry SUNY-ESF Virginia Polytechnic Institute and State University

## 4 YR BLA

## + MLA

Arizona State University (BSLA)

**Boston Architectural College** 

California Polytechnic State University, Pomona (BSLA)

Clemson University

**Cornell University (BSLA)** 

**Ohio State University (BSLA)** 

Mississippi State University

**Rutgers University (BSLA)** 

**Temple University (BSLA)** 

Toyas A&M University

University of Georgia

University of Illinois at Urbana-Champaign

University of Maryland, College Park

**University of Massachusetts Amherst (BSLA)** 

**Utah State University** 

**West Virginia University** 

